



March 2025

# BEAUTY, LONGEVITY, AND EXCEPTIONAL VALUE

#### **BISON WOOD TILES**

Bison Wood Tiles offer the design flexibility to create versatile, unique outdoor spaces. Commercial grade, responsibly harvested, hardwood tiles are weather resistant and available in standard and FSC® Certified (SCS-COC-002585) species.

- Species include: Bamboo, Cumaru, Garapa, Ipê, Itauba, and Tigerwood
- Exclusive Bison FS-1 Fastening Kit and Continuous Kerf Cut Design allows for easy tile attachment, removal, and replacement
- Modular sizes 2' x 2', 4' x 2', 6' x 2', 8' x 2', and 30" x 30"
  - Pedestals to be spaced on a 2' grid for all Bison Wood Tile sizes\*
- Custom sizes available
- Full System Warranty available when installed with Bison Pedestals
- May be covered by one or more Patents
- Bison Ipê Wood Tile Systems can meet:
  - ASTM E108 Class A Spread of Flame
  - ANSI A137.1 Slip Resistance
  - Wind Uplift Criteria set forth in ASCE 7\*\*
  - Seismic Design Categories (SDC) A-F



\*Bison 30" x 30" Wood Tiles installed on a 30" grid. \*Wind Uplift documents not contained herein. Bison Innovative Products | 701 Osage Street, Unit 120, Denver CO 80204 USA | 800-333-4234 | www.bisonip.com

#### Bison Ipê Wood Tiles



Model: WTIPE24-SMOOTH

Model: WTIPE24-SMOOTH Model: WTIPE24-RIBBED Model: WTIPE3030-10PLANK Species: lpê Color: Brown\* ASTM E108: Class A Spread of Flame Janka Hardness Rating: 3,680 lbs. Dimensions: 23.875" x 23.875" x 1.69" 29.875" x 29.875" x 1.69" Weight: 24 lbs. / 34 lbs. Weight psf: 6 psf / 5.4 psf Bison Continuous Kerf cut design



Model: WTIPE3030-10PLANK-SMOOTH



Model: WTIPE48 Species: Ipê Surface: Smooth or Ribbed Color: Brown\* ASTM E108: Class A Spread of Flame Janka Hardness Rating: 3,680 lbs. Dimensions: 47.9375" x 23.875" x 1.69" Weight: 48 lbs. Weight psf: 6 psf Bison Continuous Kerf cut design

Model: WTIPE48-ARTISAN Species: Ipê Surface: Smooth Color: Brown\* ASTM E108: Class A Spread of Flame Janka Hardness Rating: 3,680 lbs. Dimensions: 47.9375" x 23.875" x 1.69" Weight: 60 lbs. Weight psf: 7.5 psf Bison Continuous Kerf cut design



\*Wood tile colors may differ from photos and change without notice. Unless specified in the item number above, tile slat sizes may vary and will be determined by availability at the time of order. Bison recommends ordering enough tiles to complete each project.




#### Bison Cumaru Wood Tiles



Model: WTCUMARU24 Species: Cumaru Surface: Smooth Color: Golden Brown\* ASTM E108: Class A Spread of Flame Janka Hardness Rating: 3,540 lbs. Dimensions: 23.875" x 23.875" x 1.69" Weight: 24 lbs. Weight psf: 6 psf Bison Continuous Kerf cut design



Model: WTCUMARU48 Species: Cumaru Surface: Smooth Color: Golden Brown\* ASTM E108: Class A Spread of Flame Janka Hardness Rating: 3,540 lbs. Dimensions: 47.9375" x 23.875" x 1.69" Weight: 48 lbs. Weight psf: 6 psf Bison Continuous Kerf cut design



# Bison FSC<sup>©</sup> Ipê Wood Tiles




Model: WTFSC-100%-IPE24 Species: Ipê Surface: Smooth Color: Brown\* ASTM E108: Class A Spread of Flame Janka Hardness Rating: 3,680 lbs. Dimensions: 23.875" x 23.875" x 1.69" Weight: 24 lbs. Weight psf: 6 psf Bison Continuous Kerf cut design

# Bison FSC<sup>©</sup> Ipê AB Wood Tiles



Model: WTFSC-100%-IPE24-AB Species: Ipê Surface: Smooth Color: Brown\* ASTM E108: Class A Spread of Flame Janka Hardness Rating: 3,680 lbs. Dimensions: 23.875" x 23.875" x 1.69" Weight: 24 lbs. Weight psf: 6 psf Bison Continuous Kerf cut design



### Bison FSC<sup>®</sup> Cumaru Wood Tiles



Model: WTFSC-100%-CUMARU24 Model: WTFSC-100%-CUMARU48 Species: Cumaru Surface: Smooth Color: Golden Brown\* ASTM E108: Class A Spread of Flame Janka Hardness Rating: 3,540 lbs. Dimensions: 23.875" x 23.875" x 1.69" / 47.9375" x 23.875" x 1.69" Weight: 24 lbs. / 48 lbs. Weight psf: 6 psf / 6 psf Bison Continuous Kerf cut design

# Bison FSC<sup>®</sup> Garapa Wood Tiles



Model: WTFSC-100%-GARAPA24 Species: Garapa Surface: Smooth Color: Golden Brown\* ASTM E108: Class A Spread of Flame Janka Hardness Rating: 1,630 lbs. Dimensions: 23.875" x 23.875" x 1.69" Weight: 24 lbs. Weight psf: 6 psf Bison Continuous Kerf cut design



#### Bison Itauba Wood Tiles



Model: WTITAUBA24 Species: Itauba Surface: Smooth Color: Brown\* ASTM E108: Class A Spread of Flame Janka Hardness Rating: 2,274 lbs. Dimensions: 23.875" x 23.875" x 1.69" Weight: 18 lbs. Weight psf: 4.5 psf Bison Continuous Kerf cut design

# Bison Tigerwood Wood Tiles



Model: WTTIGERWOOD24 Species: Tigerwood Surface: Smooth Color: Brown\*\* ASTM E108: Class A Spread of Flame Janka Hardness Rating: 2,170 lbs. Dimensions: 23.875" x 23.875" x 1.69" Weight: 19 lbs. Weight psf: 4.8 psf Bison Continuous Kerf cut design

\*Wood tile colors may differ from photos and change without notice.

\*\*Tigerwood hues will vary between growth patterns, and some planks may not exhibit the signature striping.



### **Bison Bamboo Tiles**




Model: WTBAMBOO24 Species: Bamboo Surface: Smooth Color: Dark Brown\* ASTM E84: Class A Spread of Flame Janka Hardness Rating: 3,850 lbs. Dimensions: 23.88" x 23.88" x 1.57" Weight: 26 lbs. Weight psf: 6.5 psf Bison Continuous Kerf cut design

Bamboo Tiles are a rich brown color and are constructed from renewable, sustainable natural bamboo that is manufactured using a patented process that reinforces its natural strength characteristics. NOTE: Please see the most up to date version of Bison Wood Tile Care & Maintenance Considerations for Bamboo Tile specific care, which can be found online at www.bisonip.com.

Bamboo Tiles:

- Renewable fastest growing plant in the world, grows 1-4" a day
- Sustainable can be reharvested every 3 years without harming the environment
- Durable high density strength exceeding most traditional hardwoods
- Uniform Appearance no rays or knots as found in natural wood



### **Bison Special Order Wood Tiles**

Please inquire for availability of other wood species.



#### Model: WTIPE72

Species: Ipê Surface: Smooth Color: Brown\* ASTM E108: Class A Spread of Flame Janka Hardness Rating: 3,680 lbs. Dimensions: 72" x 23.875" x 1.69" Weight: 71 lbs. Weight psf: 5.9 psf Bison Continuous Kerf cut design



Model: WTIPE96 Species: Ipê Surface: Smooth Color: Brown\* ASTM E108: Class A Spread of Flame

Janka Hardness Rating: 3,680 lbs. Dimensions: 96.0625" x 23.875" x 1.69" Weight: 88 lbs. Weight psf: 5.5 psf Bison Continuous Kerf cut design

\*Wood tile colors may differ from photos and change without notice. Unless specified in the item number above, tile slat sizes may vary and will be determined by availability at the time of order. Bison recommends ordering enough tiles to complete each project.



### **Bison Custom Wood Tiles**

Bison custom wood tiles can be manufactured to your specific design requirements. Contact the Bison sales team for more information.



### Sourcing

Bison is committed to ethical business practices and responsible interactions with our employees, customers, and suppliers. Bison ensures that the hardwoods used in all our wood tile products are harvested from sustainable sources that comply with strict regulations regarding extraction, milling, and transport. Bison is committed to meeting the Lacey Act's objectives of preventing illegally sourced woods from being trafficked in the United States. Bison only chooses global partners who support these core values to meet or exceed the standards of environmental management. Bison will not knowingly transport, sell, receive, or purchase any wood that has been illegally sourced.



### Installation

Bison recommends the use of Bison Pedestals and the FS-1 Wood Tile Fastening Kit when installing Bison Wood Tiles. The Bison Pedestal/Wood Tile System installs quickly, securely, and allows for single tile removal after installation if needed. The FS-1, available exclusively from Bison, fastens Bison Wood Tiles to Bison Pedestals without penetrating or damaging the wood. When installing an FS-1, use the long screw for adjustable pedestals or the short screw for HD50 and HD75 fixed height pedestals. Using the wrong screw could cause damage to the roofing membrane. NOTE: For more information, please reference the most up to date version of the Bison Wood Tiles Installation Details, which can be found online at www.bisonip.com.

# Testing

| Bison Ipê Wood Tiles<br>meet or exceed these<br>standards.   | Description   | Test   | Bison Ipê Results/Requirements  |
|--|---|--|---|
|  | Slip Resistance   | ANSI A137.1  | $DCOF \ge 0.46$ (Wet)   |
|  | Solar Reflective Indices  | ASTM E 1980-11   | 45 (Average) New<br>36 (Average) Weathered One Year   |
| NOTE: Customer<br>to verify acceptable<br>uses for each project<br>according to the<br>presiding building<br>code authority.<br>All products to be<br>installed per the most<br>up to date Bison<br>Wood Tiles Installation<br>Details and/or<br>Specifications at the<br>time of installation,<br>which can be found<br>online at<br>www.bisonip.com. | Solar Reflectance   | ASTM C1549-09  | 0.403 New<br>0.321 Weathered One Year   |
|  | Hemispherical Emittance   | ASTM C1371-04a   | 0.894 New<br>0.925 Weathered One Year   |
|  | Wind Uplift on Pedestals  | FBC TAS-108  | Aerodynamic Multiplier with Bison Wind<br>System & Installation Guidelines  |
|  | Seismic   | ICC ES AC-156  | For use in Seismic Zones A-F with Bison<br>Seismic System & Installation Guidelines   |
|  | Fire – Spread of Flame  | ASTM E108  | Class A Spread of Flame   |
|  | Fire – Flame Spread &<br>Smoke Developed  | ASTM E84   | Class B   |
|  | Fire – SF WUI Under-<br>Flame Test  | SFA 12-7-A-4 Part A  | Pass  |
|  | Concentrated Load<br>on Versadjust Pedestals  | CISCA Section 1:<br>Concentrated Loads   | Maximum Total Load 1,000 lbs (453.59 kg)<br>FoS:3   |
|  | Uniform Load on<br>Versadjust Pedestals   | ICC ES AC300-2010  | Maximum Total Load 688 psf (3359.09 kg/m²)<br>FoS:3   |
| to verify acceptable<br>uses for each project<br>according to the<br>presiding building<br>code authority.<br>All products to be<br>installed per the most<br>up to date Bison<br>Wood Tiles Installation<br>Details and/or<br>Specifications at the<br>time of installation,<br>which can be found<br>online at                                       | Hemispherical Emittance<br>Wind Uplift on Pedestals<br>Seismic<br>Fire – Spread of Flame<br>Fire – Flame Spread &<br>Smoke Developed<br>Fire – SF WUI Under-<br>Flame Test<br>Concentrated Load<br>on Versadjust Pedestals<br>Uniform Load on | ASTM C1371-04a<br>FBC TAS-108<br>ICC ES AC-156<br>ASTM E108<br>ASTM E84<br>SFA 12-7-A-4 Part A<br>CISCA Section 1:<br>Concentrated Loads | <ul> <li>0.321 Weathered One Year</li> <li>0.894 New</li> <li>0.925 Weathered One Year</li> <li>Aerodynamic Multiplier with Bison Wind System &amp; Installation Guidelines</li> <li>For use in Seismic Zones A-F with Bison Seismic System &amp; Installation Guidelines</li> <li>Class A Spread of Flame</li> <li>Class B</li> <li>Pass</li> <li>Maximum Total Load 1,000 lbs (453.59 kg) FoS:3</li> <li>Maximum Total Load 688 psf (3359.09 kg/m<sup>2</sup>)</li> </ul> |

### Care & Maintenance Considerations

Bison Wood Tiles are an ideal long-lasting, low-maintenance decking solution providing warmth, excellent weather resistance, and architectural charm to decks.

#### Wood Characteristics

Bison Wood Tiles are made of South American (Cumaru, Ipê, Garapa, Itauba, and Tigerwood) and Chinese (Fused Bamboo) hardwoods which contain a rich variety of graining and coloration, are exceptionally dense, and resistant to insects. Bison Wood Tiles are a natural material that can absorb or lose moisture in different climates. The natural shading, coloration, and graining variations add to the architectural character and overall visual appeal of the finished product.

Being a natural product, Bison Wood Tiles will react to the surrounding environmental conditions. Surfaces may spot or stain when exposed to various materials including: metal, steel, iron, or aluminum filings, pieces, equipment, tools, or fasteners; iron enriched fertilizers; plant debris; animal urine; beverage, food, or grease spills; or mildew that naturally occurs in humid or moist locations. To avoid spotting or staining during construction, Bison recommends covering the deck to reduce exposure to metal that could rust and react with the deck surface.

#### Cleaning, Sealing, & Staining

Bison Wood Tiles are made of hardwoods that will weather over time, developing a silvery-gray patina. In order to maintain the original coloring, Bison Wood Tiles can be periodically cleaned and sealed. Use deck products designed for hardwoods. Spot cleaning can be done, but for a consistent appearance, Bison recommends cleaning the entire deck. Most decks need to be cleaned after installation is complete.

Test any cleaners, brighteners, or sealants in an inconspicuous area first before applying them to the installed deck. In addition, always check with the manufacturer of your roof membrane to ensure that any cleaning solution, stain, oil, deck brightener, or bleach will not compromise or damage the waterproofing membrane. Remember to use safety glasses, respirators, and gloves in handling any materials that contain chemicals. Refer to product manufacturer's SDS for more information on chemical components and safe handling practices. CAUTION: Do not scrub tiles with wire, iron, or steel brushes.

The following manufacturers offer products specifically designed for use with dense hardwoods: Messmer's, Penofin, Defy, and TimberPro. Follow the manufacturers' instructions and repeat as needed to clean stubborn stains. Rinse the deck, adjacent walls, and surrounding areas thoroughly with water prior to and after using wood cleaners or brighteners. Once cleaned and dry, you may apply a UV finish or sealant to the wood if desired.

NOTE: Additional Bison Wood Tile Care & Maintenance Considerations and Wood Tile Cleaning Recommendations are available online at www.bisonip.com.